

## SPECTROPHOTOMETER CM-3600A/CM-3610A

### **Built for Precision. Compact yet powerful.**



### Outstanding Performance through Innovative Technology

#### **CM-3600A Horizontal Spectrophotometer**

- Highly accurate, reliable and rugged
- Versatile instrument for most colorimetric applications
- Simple operation

#### CM-3610A Vertical Spectrophotometer for best application support

- Speeds up textile and paper measurements
- Ideal for non-contact measurements such as powders, pigments
- Quick sample handling and measurement



# Spectrophotometers CM-3600A and CM-3610A: High-Accuracy Color Measurement in the Laboratory and for Production

Spectrophotometers CM-3600A and CM-3610A inherit the innovative Konica Minolta Innovative Optical System technology used in the highly popular CM-3600d/CM-3610d, maintaining their high accuracy and excellent performance while offering USB communication and other improvements.

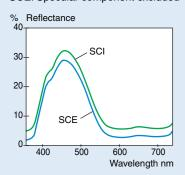
\* CM-3600A and CM-3610A are computer-controlled. Software such as optional SpectraMagic™NX required.

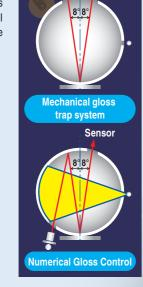
SCE ← SCI, Sensor

### Simultaneous SCI/SCE measurement

By firing two xenon lamps in quick succession, the patented Numerical Gloss Control (SCI/SCE) system of the CM-3600A and CM-3610A eliminates the need for a mechanical gloss trap while providing virtually simultaneous SCI and SCE measurements and enabling the calculation of 8° gloss.

SCI: Specular component included SCE: Specular component excluded





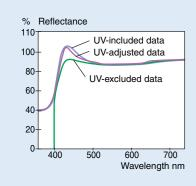
## CM-3600A: Compact footprint fits easily on your desk

The CM-3600A has about the same footprint as laptop computer or a sheet of B4 paper so it can fit easily where space is limited.



## UV adjustment for accurate measurements of fluorescent materials

Accurate measurement of materials such as paper or cloth treated with fluorescent whitening agents (FWA) requires precise control of the UV component and its effects. The Numerical UV Control method used by the CM-3600A and CM-3610A provides such control by combining results from flashes of two xenon lamps (one with full UV energy, the other with UV energy removed by a 400 nm or 420 nm UV-cutoff filter) using proprietary calculations. This method eliminates the need for mechanical filter positioning, and enables UV adjustment by Whiteness Index, Tint, Brightness, or UV profile.





### Brighter, clear sample viewing system



Opening the sample viewer provides a clear, illuminated view of the sample at the measurement port. On the CM-3600A, this view is reflected in a mirror so that you can view it easily even while seated.

### Improved CM-3600A sample holder



Sample holder opens 90° for easy positioning of thick samples and is equipped with a "soft-close" mechanism that prevents it from slamming shut and possibly damaging samples.

### 3 measurement areas for diverse needs



Masks for the CM-3600A's three measurement areas (SAV: Ø4 mm, MAV: Ø8 mm, and LAV: Ø25.4 mm) are included as standard accessories, so you can select the one that fits your measurement requirements.

## **CM-3610A** unique features

The vertical-type CM-3610A retains most of the features of the CM-3600A plus some unique features.

Sample holder - Easier handling of sheet materials



Direct measurement of powder materials



### Reflectance and transmittance in one instrument

The CM-3600A/CM-3610A can measure both the reflectance of opaque objects and the transmittance of transparent or translucent solid materials such as plastics. With accessories, the CM-3600A can even measure the transmittance of liquids.

\* Liquid measurements not possible with CM-3610A



Reflectance Measurement: The CM-3600A/CM-3610A employs di:8°, de:8° geometry (diffuse illumination, 8° viewing) which conforms to ISO, CIE, ASTM, DIN, and JIS standards.

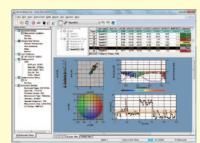


Transmittance Measurement: The CM-3600A/CM-3610A employs the d:0° geometry (diffuse illumination, 0° viewing), which conforms to CIE, ASTM, DIN and JIS standards.

### SpectraMagic™NX (Optional)

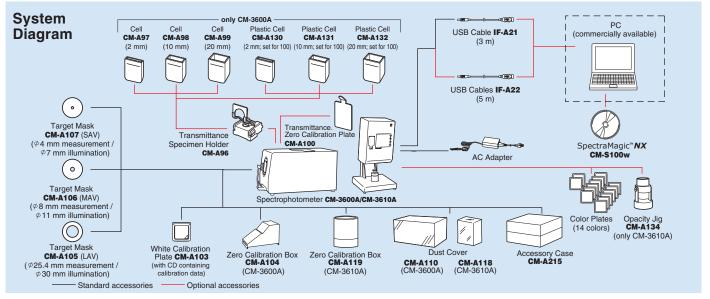
Supports Windows®Vista/7/8.1/10

SpectraMagic"NX enables you to perform comprehensive color inspection and analysis of incoming raw materials, inprocess production, and outbound color-critical goods and materials in virtually any industry. With SpectraMagic"NX you can insert digital images with measured data. Measure samples in any of 8 universally accepted color spaces. Select from 16 illuminants, and up to 40 indices to determine specific color and appearance properties, such as strength, brightness, haze, yellowness, opacity and whiteness. You can even configure up to 8 customized color equations. Reports



range from simple Pass/Fail to trend charts, histograms, color plots, and spectral graphs. SpectraMagic\*\*\**NX* comes with predefined templates, or you can create your own templates. For illustrations and explanations to understanding color and color measurement technology, there is a link to Konica Minolta's well-known and respected "Precise Color Communication", as well as step by step navigation help. Available in 8 languages: English, French, German, Italian, Spanish, Japanese, Chinese (Simplified/Traditional), and Portuguese.

• Windows® is a trademark of Microsoft Corporation in the USA and other countries.



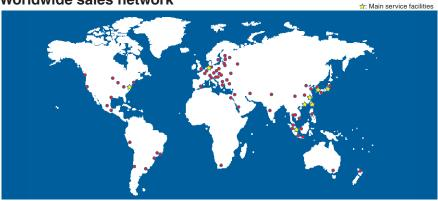
#### **Specifications**

-		
Illumination/viewing system	Reflectance	di:8°, de:8° (diffused illumination, 8-degree viewing)
		Simultaneous measurement of SCI (specular component included) / SCE (specular component excluded)
		Conforms to CIE No.15, ISO 7724/1, ASTM E 1164, DIN 5033 Teil 7 and JIS Z 8722 condition c standard.
	Transmittance	di:0°, de:0° (diffused illumination, 0-degree viewing)
		Conforms to CIE No.15, ASTM E 1164 and DIN 5033 Teil 7 and JIS Z 8722 condition g standard.
Detector	Silicon photodiode array (dual 40 elements)	
Spectral separation device	Diffraction grating	
Wavelength range	360 to 740 nm	
Wavelength pitch	10 nm	
Half bandwidth	Approx.10 nm	
Reflectance range	0 to 200%; resolution: 0.01%	
Integrating sphere size	ø152 mm	
Light source	4 pulsed xenon lamps	
Minimum measurement interval	Normal SCI/ SCE measurement: 4 sec. Transmittance measurement: 3 sec. UV-cut/ UV-adjusted measurement: 5 sec.	
Measurement/ illumination area	Reflectance	Reflectance:Changeable between SAV, MAV, and LAV SAV: ø4 mm measurement / ø7 mm illumination MAV: ø8 mm measurement / ø11 mm illumination LAV: ø25.4 mm measurement / ø30 mm illumination
	manismilliance	Approx. ø17 mm / ø24 mm

Repeatability	When white calibration plate is measured 30 times at 10-sec. intervals after white calibration has been performed; Spectral reflectance: Standard deviation within 0.1% Colorimetric values: Standard deviation within $\Delta E^*$ ab 0.02		
Inter-instrument agreement	Mean ΔE*ab 0.15 (LAV/SCI) Average for 12 BCRA Series II color tiles compared to values measured with master body.		
UV adjustment	Instantaneous numerical adjustment		
UV cut filter	400 nm cutoff and 420 nm cutoff		
Transmittance chamber	Width: 133 mm; depth: approx. 50 mm Transmission sample holder (Optional accessory): Sample holder for both plate-shaped and liquid samples (removable)		
Interface	USB 1.1		
Power	AC100 to 240 V 50/60 Hz (Using included AC adapter)		
Operation temperature/ humidity range (*1)	13 to 33°C, relative humidity 80% or less (at 33°C) with no condensation		
Storage temperature/ humidity range	0 to 40°C, relative humidity 80% or less (at 35°C) with no condensation		
Size (WxHxD)	CM-3600A 244 x 205 x 378 mm, CM-3610A 300 x 597 x 315 mm		
Weight	CM-3600A 11.5 kg, CM-3610A 16.5 kg		

- \*1 Operation temperature/humidity range of products for North America: 13 to 33°C, relative humidity 80% or less (at 31°C) with no condensation
- Displays shown are for illustration purposes only.
- •The specifications and appearance shown herein are subject to change without notice.
  •Company names and product names used herein are trademarks or registered trademarks of their respective companies.
- KONICA MINOLTA, the Konica Minolta logo and symbol mark, "Giving Shape to Ideas", and SpectraMagic™ are registered trademarks or trademarks of KONICA MINOLTA, INC.

#### Worldwide sales network





For correct use and for your safety, be sure to read the instruction manual before using the instrument

 Always connect the instrument to the specified power supply voltage. Improper connection may cause a fire or electric shock.

ISO Certifications of KONICA MINOLTA, Inc., Sakai Site



KONICA MINOLTA, INC. Konica Minolta Sensing Americas, Inc. Konica Minolta Sensing Europe B.V.

Osaka, Japan New Jersey, U.S.A. European Headquarter /BENELUX German Office French Office UK Office Italian Office Swiss Office Nordic Office Polish Office Turkish Office SF Sales Division Beijing Office Guangzhou Office Chongging Office Qingdao Office Wuhan Office

Phone: 888-473-2656 (in USA), 201-236-4300 (outside USA) Nieuwegein, Netherlands München, Germany Roissy CDG, France Warrington, United Kingdom Cinisello Balsamo, Italy Dietikon, Switzerland Västra Frölunda, Sweden Wroclaw, Poland Istanbul, Turkey Shanghai, China Shanghai, China Beijing, China Guangdong, China Chongqing, China Shandong, China Hubei, China Singapore

Goyang-si, Korea

Phone: +31(0)30 248-1193 Phone: +49(0)89 4357 156 0 Phone: +33(0)1 80 11 10 70 Phone: +44(0)1925 467300 Phone: +39 02849488.00 Phone: +39 02849488.00 Phone: +41 (0) 43 322-9800 Phone: +46 (0) 31 7099464 Phone: +48 (0) 71 73452-11 Phone: +90 (0) 216-528 56 56 Phone: +86- (0)21-5489 0202 Phone: +86- (0)10-8522 1551 Phone: +86- (0)20-3826 4220 Phone: +86- (0)20-3826 4220 Phone: +86- (0)23-6773 4988 Phone: +86- (0)532-8079 1871 Phone: +86- (0)27-8544 9942 Phone: +65-6563-5533 Phone: +82 (0) 2-523-9726 Fax: 201-785-2482 Fax: +31(0)30 24 81 211 Fax: +49(0)89 4357 156 99 Fax: +33(0)1 80 11 10 82 Fax: +34(0)1925 711143 Fax: +39 02849488.30 Fax: +41(0)43 322-9809

Fax: +48 (0)71 734 52 10
Fax: +90 (0) 212-253 49 69
Fax: +86- (0)21-5489 0005
Fax: +86- (0)10-8522 1241
Fax: +86- (0)20-3826 4223
Fax: +86- (0)23-8079 1873
Fax: +86- (0)23-8079 1873
Fax: +86- (0)27-8544 9991
Fax: +65 6560-9721
Fax: +82(0)31-995-6511

Konica Minolta Sensing Korea Co., Ltd.

Addresses and telephone/fax numbers are subject to change without notice. For the latest contact information, please refer to the KONICA MINOLTA Worldwide Offices web page :

https://konicaminolta.com/instruments/network

Konica Minolta Sensing Singapore Pte Ltd.

Konica Minolta (CHINA) Investment Ltd.